


WALL MOUNTED SLIMLINE SERIES

500mm **SLIMLINE** Series Wall Mounted Cabinets

The Product Line is designed for small network infrastructure needs such as small offices and home offices. Thanks to its decorative design, it is suitable for applications that take up little space on the wall in all infrastructures such as hotels, hospitals, and laboratories.

Mostly customers complain about the space occupied by Wall-mounted deep wall-mounted cabinets in network applications. Generally, such complained locations are hotel lobbies, small office infrastructures, hospitals or elite offices. Eliminating this problem, SLIMLINE cabinets offer comfort to users with their 165mm depth on the wall.





Product Dimensions are W:500mm D:475mm H:165mm

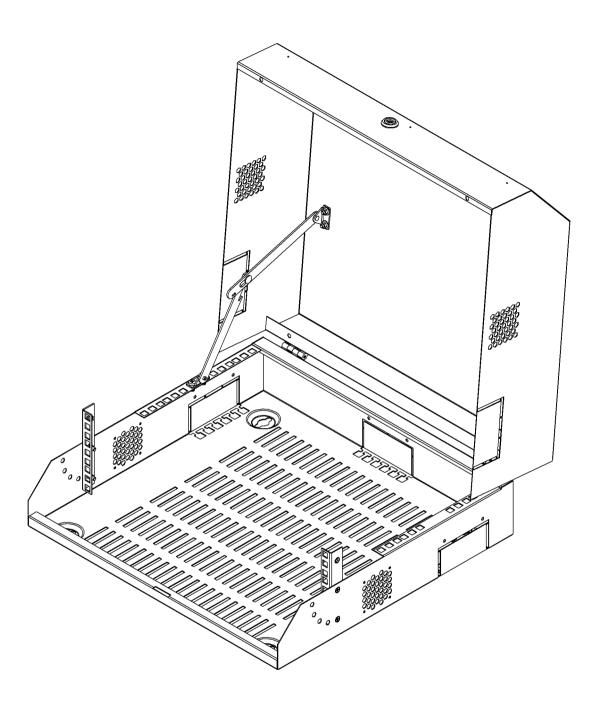
SLIMLINE offers the possibility of use in a lowered ceiling, in a 600x600mm raised floor, or on or under a tabletop.

Please contact the authorized person for your requests in different sizes.

The front cover is hinged type and can be opened to the right, left, up or down, depending on the way the product is mounted on the wall or in the relevant location.

WALL MOUNTED SLIMLINE SERIES





Material

• 1 mm DKP

IP Classification

- As a standard IP20 **Color Options**
- RAL9005 Black
- RAL7035 White

- Single point locking systemDoors can be opened to 110 degree. Mounting Rails
 • 1.2mm DX51D galvanic
- 19" Mounting rails; adjustable in depth of the cabinet

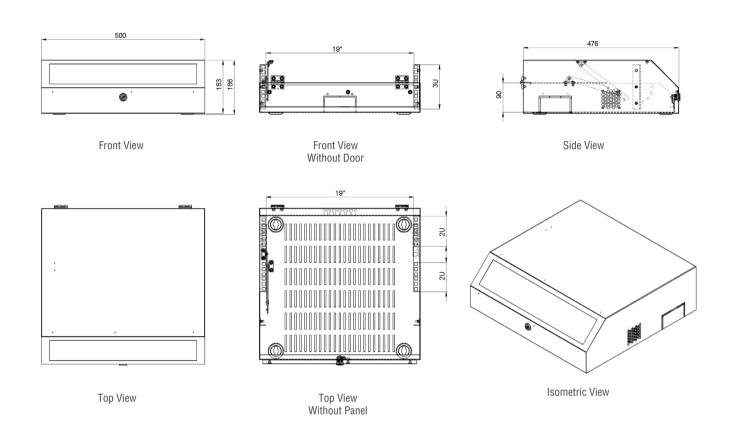
Monobloc Structure

- There are wall mounting holes on the back.
 There are detachable cable passage holes with micro joints on the back and side.

Loading Capacity

Recommended up to 50 kg loading capacity





| 19" Wall Mounted SLIMLINE Series Cabinet | | | | | | | |
|--|--|-------------------------|-------------------|-------------------|--------------------|----------------------|-----------------------|
| Product Code | Product Description | Height Size in U (U) | Width (w) (mm) | Depth (D) (mm) | Height (H) (mm) | Weight (Net) (kg) | Weight Gross) (kg) |
| AG-SL07U5048XX-C-A-M1 | 7U 19" (3U+4U) Wall Mounted SLIMLINE Cabinet W=500mm D=480mm | | 500 | 480 | 165 | 7 | 8,5 |

XX = Colour Code, B1 White RAL 7035, S1 Black RAL 9005, during order please specify the colour choice. YY =M1 for pre-assembled, D1 for flat pack.